Valley & Aetna Building Products



2017 Product Guide

"We don't build homes, we accessorize them."

54 Bradley Park Rd East Granby, CT

1-877-546-1234 1-860-653-0010 1-860-653-1510 (fax)

> Mailing Address P.O. Box 59 Granby, CT 06035



www.valleyandaetna.com

225 Prospect St East Hartford, CT

1-860-528-9552 1-860-289-2295 (fax)









Exit 40 off I-91 Rt. 20 to East Granby Right onto Bradley Park Road

Exit 56 off I-84
Continue on Governor Street
Left onto Prospect Street

54 Bradley Park Rd East Granby, CT

1-877-546-1234 1-860-653-0010 1-860-653-1510 (fax)

> Mailing Address P.O. Box 59 Granby, CT 06035



225 Prospect St East Hartford, CT

1-860-528-9552 1-860-289-2295 (fax)

PRODUCT AND MANUFACTURER LIST

SIDING

Mastic Vinyl
Mastic Aluminum
Exteria
Hardi Products
Foundry
Versetta Stone

NEW CONSTRUCTION WINDOWS

Plygem Wood & Vinyl
United Vinyl
Velux Skylights
Earthwise Vinyl

REPLACEMENT WINDOWS

Plygem Vinyl United Vinyl Trimline Wood Earthwise Vinyl

DOORS

Masonite Exterior
Thermatru Exterior
Jeld Wen Exterior
Provia Exterior
Interior Doors
Storm Doors

DECKING/COMPOSITE TRIM

Azek/Timbertech Decking Kleer PVC Trim Boards Trim Solutions

RAILING

Azek Pro Deck Tamrail

INSULATION

Polar Industries Fullback Tyvek

ROOFING

Atlas
GAF
Tamko
Owens Corning
Metal Roofing
Underlayments
Drip Edges
Plygem Engineered Slate

SHUTTERS

Girardin Mid-America Mastic

GUTTER

Berger Aluminum
Berger Copper
Leaf Relief
Pine Guard

OTHER PRODUCTS

HB&G Columns
Light Blocks & Louvers
Mid-America Mantels
Fypon Products
Gordon Cellar Doors
Coil Stock
Nails & Fasteners

TOOLS

Malco Werner Ladders

WE NOW CARRY BROSCO PRODUCTS

Valley & Aetna Building Products 2017

Policies

54 Bradley Park Rd East Granby, CT

1-877-546-1234 1-860-653-0010 1-860-653-1510 (fax)

> Mailing Address P.O. Box 59 Granby, CT 06035



225 Prospect St East Hartford, CT

1-860-528-9552 1-860-289-2295 (fax)

Valley & Aetna Building Products offers a variety of products for today's contractor. Our 30,000-square-foot facility is centrally located, ensuring timely deliveries to our Connecticut and Massachusetts clients. Quality products along with experience and knowledge will make your next project affordable and stress-free.

Deliveries

- Account must be current in order to receive deliveries.
- · Materials will be billed when delivered.
- · Any discrepancies must be reported within 24 hours from time of delivery.
- All deliveries will be made within 48 hours of receipt of written order.
- Regular deliveries will be charged a \$15.00 delivery fee.
- Boom Truck deliveries are \$65.00.

Special Orders

- Special order products will be invoiced after 30 days.
- No credit will be allowed on special ordered items.
- Full box quantities only.
- Please allow 2 weeks for most special order deliveries.
- Certain products may require longer lead times.

Return Policy

- All returns are subject to a 15% restocking fee.
- No credit will be allowed for custom or special order items.
- Products in excess of 17' are not returnable.
- Returns must be made within 45 days of original purchase.
- Returns will not be accepted for materials purchased as discounted or final sale.
- All merchandise must be clean and undamaged. No credit will be issued for material, which is unsuitable for immediate re-sale.

Table of Contents

Valley & Aetna Building Products 2017


page 5

Siding & Accessories	6-17
Trim Coil	18
Insulation	19
Mount and Vents	20-22
MidAmerica Mantels and Door Surrounds	23-24
PVC Trimboard and Accessories, Kleer	25-27
Shutters	28
Roofing	29-37
Gutters and Accessories	38-40
Azek Decking, Timbertech	41-44
Railings- Prodeck, Azek, Custom Built	45-47
Tools	48-49
Columns	50
Replacement Windows	51-58
New Construction Windows	59
Skylights	60-62
Lumber	63
Doors and Hardware	64-72
Storm Doors	73-76

Valley & Aetna Building Products 2017

Siding





Carvedwood 44: CW240

- 12' 6" D4 panel
- Woodgrain finish
- Nominal .044" thick
- 12 panels/1 sq.

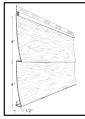
Per Square

White

Light Colors

Classic Colors

Deep Colors



Mill Creek: MC40


- 12' 6" D4 panel
- Woodgrain finish
- Nominal .040" thick
- 12 panels/1 sq.

Per Square

White

Light Colors

Classic Colors



Ovation: OV40

- 12'6" D4 panel
- Woodgrain finish
- Nominal .042" thick
- 12 panels/1 sq.

Ask about

Mastic's five new

Solar Defense

colors!

Per Square

White

Light Colors

Classic Colors

Deep Colors

Solar Defense



Super Long Length Quest: QT40LS255

- 10 colors in stock
- 25' 6" D4 panel
- Woodgrain finish
- Nominal .046" thick
- 6 panels/1 sq. and 2 sq./ctn.

Per Square

White

Light Colors

Classic Colors

Deep Colors



Quest: QT40

- 16' 8" D4 panel
- Woodgrain finish
- Nominal .046" thick
- 9 panels/1 sq.

Per Square

White

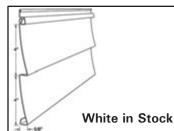
Light Colors

Classic Colors

Deep Colors



Light	Colors	Classic Colors	Deep C	olors
Almond	Sage	Everest	Vineyard Grove	Deep Granite
Cameo	Sandtone	Harbor Grey	Misty Shadow	Montana Suede
Classic Cream	Silver Gray	Pebblestone	Autumn Harvest	Quiet Willow
Colonial Yellow	Tuscan Olive	Scottish Thistle	English Wedgwood	Russet Red
Desert Sand	Victorian Gray	Corn Silk	Rugged Canyon	
Linen	Wicker			

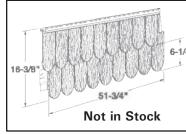


Smooth Carvedwood: CW240S

- 12' 6" D4 panel
- Smooth finish
- Nominal .044" thick
- 12 panels/1 sq.

Per Square

White Light Colors Classic Colors



Cedar Discovery Half Rounds: CD65HR

- 51-1/2" panel
- Cedar grain finish
- Nominal .080" thick
- 12 panels/ctn. and 1/2 sq./ctn.
- CDSS Starter length 10'

SPECIAL ORDER Per Carton

White/Colors

Starter per piece



Ovation 6 1/2" Beaded Panel: OVB65

- 12' 4" length and 6 1/2" wide panel
- Woodgrain finish
- Nominal .042" thick
- 15 panels/sq and 2 sq./ctn.

Per Panel

White



- 6- 1/2" Board with 1- 1/2" Batten
- 10' length panel
- Woodgrain finish
- 17 pcs./sq. and 1 sq./ctn.

SPECIAL ORDER Per Square

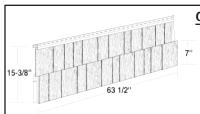
White Light Colors Classic Colors Deep Colors

Not in Stock

Valley & Aetna Building Products 2017

Siding





Cedar Discovery Perfection Shingle: CD70P

- 67-3/4" D7 panel
- Cedar grain finish
- Nominal .080" thick
- 8 panels/ctn. and 1/2 sq./ctn.
- CDSS Starter length 10'

SPECIAL ORDER Per Carton

White/Colors Cedar Colors Starter




Cedar Discovery Perfection Corner Post: CD700CP2

- Double 7"
- Nominal .080" thick
- Length: 29-1/8"
- 10 Pcs./Ctn.
- 12.30 Lbs./Ctn.

SPECIAL ORDER Per Piece

White/Colors Cedar Colors




Cedar Discovery Perfection Shingle: CD50P2

- 69-1/2" T5 panel
- Cedar grain finish
- Nominal .090" thick
- 7 panels/ctn. and .46 sq./ctn.
- CDSS Starter length 10'

SPECIAL ORDER Per Carton

White/Colors Cedar Colors Starter

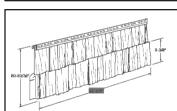


Cedar Discovery Perfection Corner Post: CDP500CP

- Triple 5"
- Nominal .080" thick
- Length: 31"
- 10 Pcs./Ctn.
- 19.50 Lbs./Ctn.

SPECIAL ORDER Per Piece

White/Colors
Cedar Colors



Cedar Discovery Hand-Split Shake: CD95HS

- 67-3/4" panel
- 64" exposed length
- Nominal .080" thick
- 6 panels/ctn. and 1/2 sq./ctn.
- CDSS Starter length 10'

SPECIAL ORDER
Per Carton

White/Color Cedar Colors

Starter per piece



Cedar Discovery Hand-Split Shake Corner Post: CDHS0CP

- Nominal .080" thick
- Length: 38"
- 10 Pcs./Ctn.
- 13 Lbs./Ctn.

SPECIAL ORDER
Per Piece

White/Colors Cedar Colors

Siding

Valley & Aetna Building Products 2017



Light C	olors	Classic Colors		Deep Co	olors
Almond	Sage	Everest	Vir	neyard Grove	Deep Granite
Cameo	Sandtone	Harbor Grey	Mi	sty Shadow	Montana Suede
Classic Cream	Silver Gray	Pebblestone	Aut	umn Harvest	Quiet Willow
Colonial Yellow	Tuscan Olive	Scottish Thistle	Engli	sh Wedgwood	Russet Red
Desert Sand	Victorian Gray	Corn Silk	Rug	gged Canyon	
Linen	Wicker				
	Unive	rsal Solid Soffit: UVS12N		Pow	Panel
5/8"	• 12' lei	ngth and triple 4" panel			ranei
	Matte			White	
	• Nomin	al .036" thick			
	• 8 pane	els./sq. and 2 sq./ctn.			
	Unive	rsal Center Vent Soffit: UVS12CV			D 1
5/8"	• 12' leı	ngth and triple 4" panel		Per	Panel
	Matte	finish		White	
	• Nomin	al .036" thick			
	• 8 pane	els./sq. and 2 sq./ctn.			
	Unive	ersal Vented Soffit: UVS12V			
5/8"	• 12' le	ngth and triple 4" panel		Per	Panel
	Matte				
	• Nomi	nal .036" thick		White	
	• 8 pan	els./sq. and 2 sq./ctn.			
	Pro-te	ch Solid Soffit: PTS12N		D	Daniel
5/8"	• 12' lei	ngth and triple 4" panel		Per	Panel
	Matte	finish		Light Colors	
	• Nomin	al .040" thick		Classic Colors	
	• 8 pane	els./sq. and 2 sq./ctn.		Musket Brown	
	Pro-t	ech Vented Soffit: PTS12V		5	Daniel
5/8"	• 12' le	ngth and triple 4" panel		Per	Panel
	Matte	, ,		Light Colors	
		nal .040" thick		Classic Colors	
		els./sq. and 2 sq./ctn.		Musket Brown	
- 2-2/3" - - 2-2/3" - - 2-2/3" -		Bead Solid Soffit: PBS80N			
1 2/8"		" length and 8" panel		Per	Panel
	• Matte			White	
		nal .040 thick		Colors	
		nels./sq. and 2 sq./ctn.			
· II II II		1 1 2			

Valley & Aetna Building Products 2017

Siding



- 2.2/3" 2.2/3" 2.2/3" -	Pro-Bead Vented Soffit: PBS80V	
3/8"	• 12' 6" length and 8" panel	Per Panel
	Matte finish	White
	Nominal .040 thick	Colors
	• 12 panels./sq. and 2 sq./ctn	
10" - 3-1/3" -	Ventura Hidden Vent Soffit: HVS10V	Per Panel
5/8"	Matte finish	
	Nominal .044" thick	White
	• 12' panel	Colors Special Order
10" -3-1/3"-	• 20 Pcs./Ctn. a.d 2 Sqs./Ctn.	
5/8"	Ventura Solid Soffit: HVS10N • Matte finish	Per Panel
5/6	Nominal .044" thick	White
	• 12' panel	vvinte
	• 20 Pcs./Ctn. a.d 2 Sqs./Ctn.	Colors Special Order
P	J-Channel - 1/2" with 3/4" Face: MVJ041	Per Piece
	Matte finish	
	Use with soffit	White
1-3/4" 3/4"	• 12' 6" length	vviiite
1/2"	• 40 pieces/ carton	
	J-Channel - 5/8" with 1" Face: MVJ051	Per Piece
	Matte finish Matte finish	Standard Colors
	 Use with Carvedwood and Mill Creek siding 12' 6" length 	Deep Colors
1-3/4"	• 40 pieces/ carton	Solar Defense
5/8"	J-channel - 7/8" with 1" Face: MVJ071	Day Diagr
	Matte finish	Per Piece
	Use with Quest siding	Standard Colors
	• 12' 6" length	Deep Colors
7/8"	• 40 pieces/ carton	
	Pro Bead J-Channel: PBSJ03	Per Piece
	Matte finish	
	Use with Pro-Bead Soffit	White
2-3/8"	• 12' 6" length	
	• 24 Pcs./Ctn.	
	Finish Trim: MFT	Per Piece
	Matte finish	Standard Colors
TO 7	• 12' 6" length	Deep Colors
1-1/2"	• 40 pieces/ carton	Solar Defense

Valley & Aetna Building Products 2017

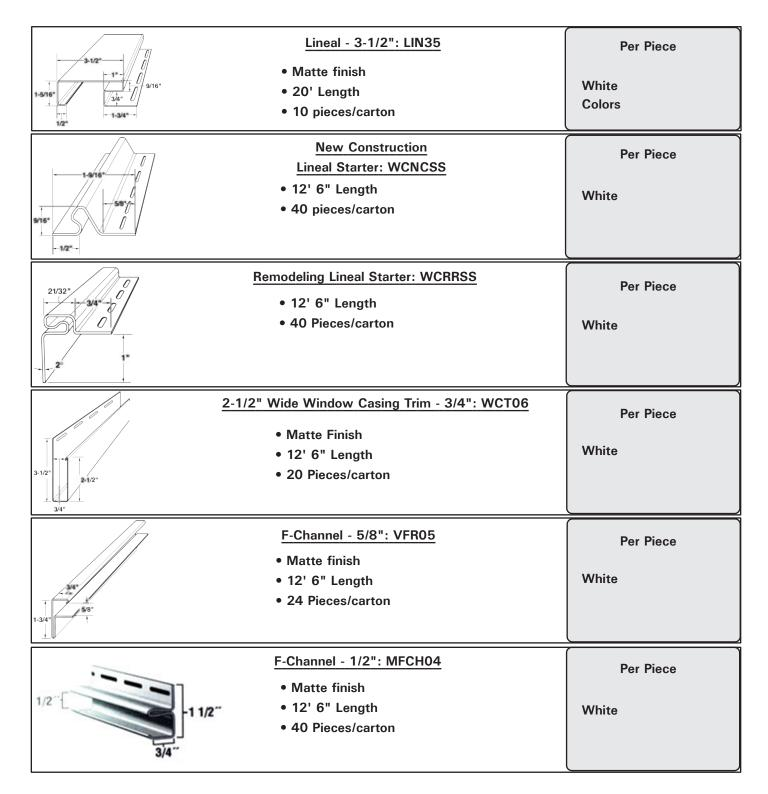


	Universal 4" Outside Post: AWOP06	
		Per Piece
3/4"	Woodgrain finish	Standard Colors
	• 10' length	Deep Colors
77	• 10 pieces/ carton	Solar Defense
	Universal 3" Outside Post: W03CP06	Per Piece
. A. M. M. M.	Woodgrain finish	
in 87	• 10' length	White
	• 10 pieces/ carton	
V-11-10°		
12	Inside Corner Post 3/4": MICP06	Per Piece
11/2"	Matte finish	1 01 1 1000
1/2	• 10' length	Standard Colors
	• 10 pieces/ carton	Deep Colors
/	To picces, curton	Solar Defense
	Traditional 5-1/2" Outside	
	Corner Post with Foam Insert: TFOP55	Per Piece
3/4	Matte finish	White
-2'	• 20' Length	Colors
	• 4 pieces/carton	
//////////////////////////////////////	Fluted 5-1/2" Outside	
	Corner Post with Foam Insert: FFOP55	Per Piece
3/4"	Matte finish	White
-2'	• 20' Length	
	• 4 pieces/carton	
V -	Lineal - 5": LIN5	
	Lineai - 5 ; Liivo	Per Piece
5" -1"- 0	Matte finish	
1-5/16" 9/16"	• 20' Length	White
3,4" U	• 10 pieces/carton	Colors
1/2"		
	Colors	
C	Cameo Pebblestone Clay Desert Sand	Wicker
	,	

Valley & Aetna Building Products 2017

Siding





Valley & Aetna Building Products 2017

page 13



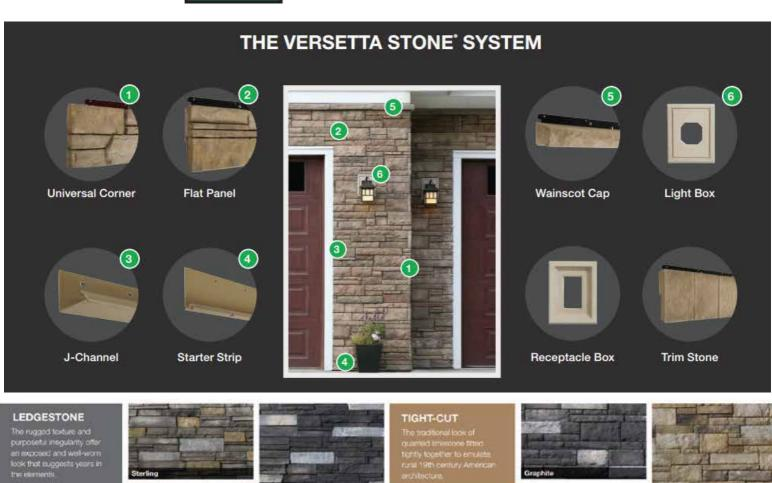
	T-Channel - 5/8": MVTC05	
1-3/4"	 Matte finish 12' 6" Length 24 Pieces/carton 	Per Piece White
[-1-1/2*-]	Starter Strip • Galvanized Steel or Aluminum • 4" wide x 10' length (steel) • 2-1/4" wide x 10'-6" length (aluminum)	Per Piece Steel Starter Alum Starter
.820[Flexible J Channel Matte Finish 12' 6" length White only	Per Piece White
Bay Window Corner	Bay Corner • Matte Finish • 10' length • White only	Per Piece White
Francisco	Roofing Nails • 1-1/2", 2", 2-1/2", 3" lengths	Per Box 1 lb. 5 lb. 30 lb. 50 lb.
	Furring Strip 1" x 3" x 10' 100' per bundle	Per Foot Furring

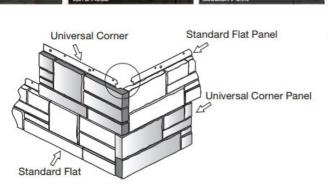
Valley & Aetna Building Products 2017

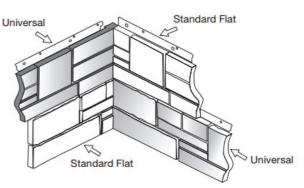
Siding



Versetta Stone







Siding

Valley & Aetna Building Products 2017

page 15



Versetta Stone

Per Bundle Ledgestone Corner Panel (2 pcs/bndl-4SF) • Tight Cut Corner Panel (2 pcs/bndl-4SF) Flum Creek/Sterling Ledgestone \$47.75 Plum Creek/Sterling Ledgestone \$54.00 Terra Rosa/Graphite/Mission Point Tight Cut - All Colors \$54.00 Flat Panel • Ledgestone Flat Panel (2 pcs/bndl-4SF) • Tight Cut Flat Panel (2 pcs/bndl-4SF) • Tight Cut Flat Panel (2 pcs/bndl-4SF) J-Channel Per Bundle Ledgestone \$47.75 Plum Creek/Sterling Ledgestone \$47.75 Plum Creek/Sterling Ledgestone \$47.75 Tight Cut - All Colors \$54.00 J-Channel
Flat Panel • Ledgestone Flat Panel (2 pcs/bndl-4SF) • Tight Cut Flat Panel (2 pcs/bndl-4SF) • Tight Cut Flat Panel (2 pcs/bndl-4SF) Ledgestone \$47.79 Plum Creek/Sterling Ledgestone \$54.00 Terra Rosa/Graphite/Mission Point Tight Cut - All Colors \$54.00
• Ledgestone Flat Panel (2 pcs/bndl-4SF) • Tight Cut Flat Panel (2 pcs/bndl-4SF) • Tight Cut Flat Panel (2 pcs/bndl-4SF) • Tight Cut - All Colors \$54.00
• Tight Cut Flat Panel (2 pcs/bndl-4SF) Plum Creek/Sterling Ledgestone \$54.00 Terra Rosa/Graphite/Mission Point Tight Cut - All Colors \$54.00
Tight Cut Flat Panel (2 pcs/bndl-4SF) Ledgestone \$54.00 Terra Rosa/Graphite/Mission Point Tight Cut - All Colors \$54.00
I Channel
J-Channel Per Piece
- I el l'iece
• 10' length Taupe \$20.66
Starter Strip Per Piece
• 10' length Taupe \$20.66
Wainscot Cap Per Piece
• 36" length Taupe \$37.19
Light Box Per Piece
• 8" x 10" Taupe \$27.88
Receptacle Box Per Piece
• 6" x 8" Taupe \$27.88

Valley & Aetna Building Products 2017

Siding









	Regular Colors	Weathered Colors
Single 7" Shingle	\$247.50 SQ	N/A
7" Split Shake	\$247.50 SQ	\$272.50 SQ
7" Perfection Shingle	\$247.50 SQ	\$272.50 SQ
Stone Panel	\$297.50 SQ	N/A

Note all siding is 1 Sq. per ctn except 10" Staggered is 1/2 Sq./ctn

OS Corners (18.67 ft/ctn)	\$85.00	CTN	\$98.33 CTN
Stone Panel Corners (20 ft/ctn)	\$98.33	CTN	N/A
3/4 J Channel (176 ft/ctn)	\$127.50	CTN	The second second

1" J Channel for Staggered (176 ft/ctn) \$138.00 CTN 1 1/4 J Channel for Stone (88 ft/ctn) \$148.50 CTN

Note- OS Corners require 2 J- Channels J Channels are 8' 9 1/2" long and can be UPS'd



Siding

Valley & Aetna Building Products 2017

page 17



(Ctn = 1/2SQ)









Exteria's line of gorgeous and realistic cedar, brick, and stone replicas will make sure your project looks and functions at its best. Our products cover a long list of colors and styles while providing the most authentic and realistic grain available in replica cedar shake and stone siding.

All Special Order Material

No Returns On Any Open Cartons

15% Restock Fee On Returns Of Unopened Boxes

Rough Sawn Cedar Double 6 1/2"

Regular & Dark Colors	\$132.50 ctn
Shaded Colors	\$184.38 ctn
Corners 26"	\$33.98 ea

Cape Cod Perfection Triple 4 1/2"

All Colors	\$149.38 ctn
Corners 27"	\$33.98 ea

Hand Split Shake

Regular & Dark Colors	\$159.38 ctn
Shaded Colors	\$185.00 ctn
Corners 18"	\$16.73 ea

Stacked Stone

Premium Colors	\$301.25 ctn
Premium Corners	\$37.43 ea

Brick

All Colors	\$192.50 ctn
Corners 18"	\$21.30 ea

Other Accessories

3/4" Matching J Channel	\$11.00 ea
1 1/8" Matching J Channel	\$11.00 ea
Matching Corner Posts	\$35.25 ea
Starter Strip10' (InStock)	\$10.25 ea

Valley & Aetna Building Products 2017

Trim Coil

Trim Coil



Smooth Painted

Mastic Premium Aluminum Trim Coil TS24

Per Roll



- Smooth Finish
- 24" x 50' roll
- .019" thickness

White All Colors



Mastic Aluminum Trim Coil S24

MASTIC HOME EXTERIORS

- Smooth Finish
- 24" x 50' roll
- .019" thickness

Per Roll

White All Colors



Berger Aluminum Trim Coil



- Smooth Finish
- 24" x 50' roll
- .019" thickness

Per Roll

White \$77.99 Musket Brown \$77.99



Berger Aluminum PVC Trim Coil



- PVC Textured Finish
- 24" X 50' roll
- .021" thickness

Per Roll

White \$87.30 Colors are special order



Trim Nails

- Stainless Steel
- 1-1/4" length
- Available in all colors

Per Pound

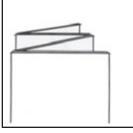
1 lb. Box \$7.16



ACCESSORIE:

Valley & Aetna Building Products 2017

Insulation



1/4", 1/2", 3/8" & 3/4" Polar Polystyrene Panfold

- 1/2" 2.00 R-Value
- 3/8" 1.46 R-Value
- 3/4" 2.92 R-Value
- 2' x 4' x 50' per bundle
- 2 sq/bundle

Per Square

1/4" \$13.58/sq 3/8" \$15.75/sq

1/2" \$18.53/sq

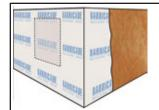


1/2" and 3/8" Polar High Density Fanfold

- 1/2" 2.18 R-Value
- 3/8" 1.63 R-Value
- 2' x 4' x 50' per bundle
- 2 sq/bundle

Per Square

3/8" \$21.83/sq 1/2" \$24.83/sq



Barricade Housewrap

- 9' x 100' roll
- 9 sq/roll

Per Roll

\$72.25



Tyvek Housewrap

- Housewrap 9' x 100' Roll
- Housewrap 3' x 100' Roll
- Tape 2" x 55' yards

Per Roll

Wrap \$150.53/roll

Wrap \$54.00/roll Tape \$14.95



Window Strip Insulation

- Fiberglass Strip Insulation
- 1/2" x 3" x 100' roll

Per Roll

\$19.28



Caulking & Silicone

- Caulk
- Silicone NC Sealant
- Available in white and clear
- Clear & White Geocel

Per Tube

White \$5.97 Colors \$5.97 Silicone \$6.98 Geocel \$7.79



Henry Wrap Super Stick BuildingTape

• 4"x 75' \$26.07 per roll

• 6"x 75' \$39.11 per roll

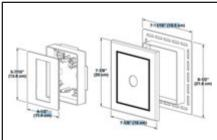
• 5 1/2" x 25' Threshold Tape \$34.90 per roll



Valley & Aetna Building Products 2017

Mounts and Vents



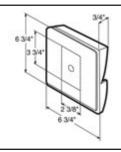


Electric Box

- Integrated electrical box
- Available in all siding colors
- Meets electrical code

Per Piece

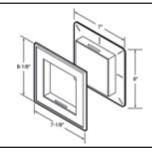
Regular Jumbo



Surface Block

- Flush mount (no recieving channel)
- White only
- Use for retro-fit applications

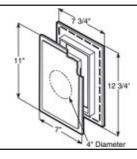
Per Piece



J-Block

- Standard J-Block mount
- Available in all siding colors
- Outlet shaped knockout

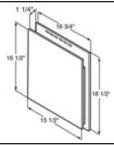
Per Piece



Large J-Block

- Standard coach-type mount
- Available in all siding colors
- Outlet-shaped knockout

Per Piece



Meter Base J-Block

- Large J-Block type mount
- 15 1/2"x16 1/2"
- One piece construction
- Use for electrical meters
- · Stocked in white only

Per Piece

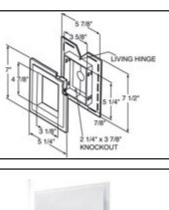
Mounts and Vents

Valley & Aetna Building Products 2017

page 21

CCESSORIES





Split Recessed J-Block

- Recessed split-mount
- Available in all siding colors
- Use for faucets or recessed outlets

Per Piece



Jumbo Meterbase

- 18"x24"
- · Stocked in white only

Per Piece



Super Jumbo J Block

• Stocked in white only

Per Piece



4" Hooded or Louvered Dryer Vent

- Dryer vent
- Available in all siding colors
- 4" metal tubes included

Per Piece



Intake/Exhaust Vent

- Full fiberglass screening
- White only
- (Not for use as a dryer or furnace vent.)

Per Piece

MID-AMERICA Siding Components*



Rectangle Louvers

- 30,42 & 88 sq. in. vent area
- Subtract 4" for rough opening size
- Available in all siding colors
- 12"x12", 18"x24", 12"x18", 24"x30"

Per Piece					
12"x12"	\$26.42				
12"x18"	\$34.37				
18"x24"	\$42.35				
24"x30"	\$74.40				
Dark -					
24"x30"	\$96.81				



22"x32" Round Top Vent

- 70 sq. in. vent area
- Available in white
- Colors available through special order

Per Piece

22"x32" \$69.45



34"x 22" Half Round Vent

- 100 sq. in. vent area
- 22.1" x 34.2" outside diameter
- Available in white
- · Colors available through special order

Per Piece

34"x22" \$71.97



22" Round Vent

- 50 sq. in. vent area
- 22" diameter
- Available in white
- Colors available through special order

Per Piece

22" \$58.41



22" Octagon Vent

- Outside diameter 22"
- 54 sq. in. vent area
- Available in white
- Colors available through special order

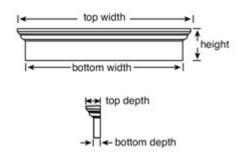
Per Piece

22" \$58.41

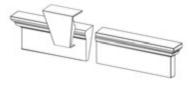


6" & 9" Window Headers

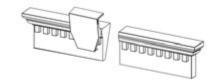
- Flat Panel and Classic Dentil Profiles.
- Solid, one piece construction.
- Keystone shipped with the header for optional application.
- Can be cut in center for special sizing in the field. Keystone would be used to cover cut.
- Custom sizes available.



	Top Width	Bottom Width	Top Depth	Bottom Depth	Price
6x33-5/8 Flat Header	36-1/2"	33-5/8"	2-11/16"	1-1/4"	\$41.36
6x37-5/8 Flat Header	40-1/2"	37-5/8"	2-11/16"	1-1/4"	\$45.29
6x43-5/8 Flat Header	46-1/2"	43-5/8"	2-11/16"	1-1/4"	\$48.03
6x65-5/8 Flat Header	68-1/2"	65-5/8"	2-11/16"	1-1/4"	\$79.65
6x73-5/8 Flat Header	76-1/2"	73-5/8"	2-11/16"	1-1/4"	\$81.84
9x33-5/8 Flat Header	37-7/8"	33-5/8"	3-3/4"	1-5/8"	\$60.56
9x37-5/8 Flat Header	41-7/8"	37-5/8"	3-3/4"	1-5/8"	\$68.21
9x43-5/8 Flat Header	47-7/8"	43-5/8"	3-3/4"	1-5/8"	\$73.11
9x65-5/8 Flat Header	69-7/8"	65-5/8"	3-3/4"	1-5/8"	\$107.48
9x73-5/8 Flat Header	77-7/8"	73-5/8"	3-3/4"	1-5/8"	\$122.22



Flat Panel, cut in center, not welded.



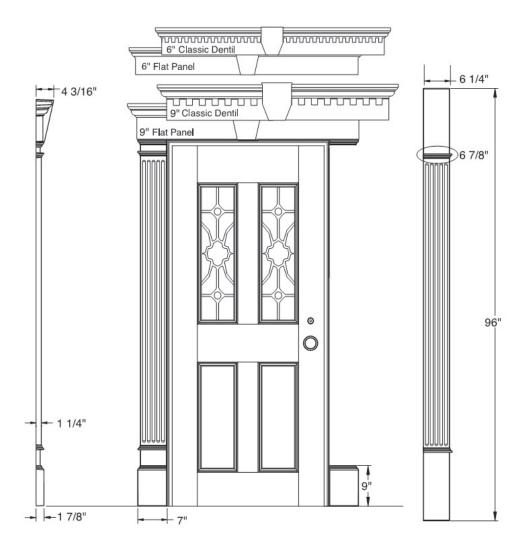
Classic Dentil, cut in center, not welded.



96" Pilaster Kits

- For use with both 6" and 9" Headers.
- Pilaster dimensions: 96" x 6-7/8" x 1-7/8"
- Accomodates extra tall openings up to 8' 6"
- Note: Headers with welded-on End Caps require modification in the field to fit flush with the Pilaster.

96" Pilaster





Trim Solutions, LLC

Moulding the Future™

Custom Window Surrounds



- Custom sizes
- 2" standard sill
- Dental Molding Available
- Keystones Available
- Routed edge for vinyl siding
- Radius and elliptical top available
- Window nailing flange
- Mantles have removable strip for hidden fastening
- 2-4 week delivery

Standards

Flat Casing 5/4 x 4

With 6" or 8" Mantle 5/4 x 4 with 6"

Custom Door Surrounds



Entry Systems include the exclusive Continuous Flange System that eliminates surface fastening. A built-in J channel is also available. Pilaster can and base are shipped

Pilaster cap and base are shipped unattached for hidden fastening.



Pilaster Styles

 Plain
 7x90

 Fluted
 7x108

Door Mantle Styles

10" Mantle

10" Mantle with dentil moulding

The crown mouldings utilized are authentic. Features like keystones, barrel ceiling arches, arch garage door mantles and more can be easily custom ordered.

Valley & Aetna Building Products 2017

Trimboard and Accessories



Trim Solutions, LLC

Moulding the Future™

Custom Mantels



Trim Solutions' mantels feature a 1-piece seamless cap, an angled cap for water run-off, predrilled installation holes and supplied stainless steel fasteners and glue.

Mantles are available in increments of 6" and 8" heights. Custom sizes by request.

Mantel Styles/Options

Bottom strip Keystone Dentil strip 3-5/8" crown 4-5/8" crown Custom millwork and bending services also available.

Custom Corner Posts and Columns



Posts and columns feature a hidden Continuous Flange System, welded construction and unattached cap and base for hidden fastening.
We offer custom widths and heights, authentic crown moulding profiles and the #1 cellular PVC made today.
Custom designs available by request.







PVC Trim Board				
Size	<u>Price</u>			
1"x4"x18'	\$24.52			
1"x6"x18'	\$38.62			
1"x8"x18'	\$50.79			
1"x10"x18'	\$64.80			
1"x12"x18'	\$78.79			
5/4"x4"x20'	\$36.42			
5/4"x6"x20'	\$57.23			
5/4"x8"x20'	\$75.45			
5/4"x12"x20'	\$117.06			
All Available in White				
(Smooth on B	oth Sides)			

Thickness	Length			Nor	ninal Wid	lth (Actual	Width)		
5/4	8', 12', 16',	3	4	5	6	8	10	12	16
	18′, 20′	(2-1/2")	(3-1/2")	(4-1/2)	(5-1/2)	(7-1/2")	(9-1/2")	(11-1/4")	(15-1/4")



KLEERfold™ is a single piece of Kleer that is folded and laminated to produce a board with three finished sides. It is not for use in milling applications. KleerFold is available in the following nominal and (actual) sizes: 2" (1-1/2") x 4" (3-1/2") x 18' or 2" (1-1/2") x 6" (5-1/2") x 18'.



Girardin Moulding, Inc.







Cathedral Style



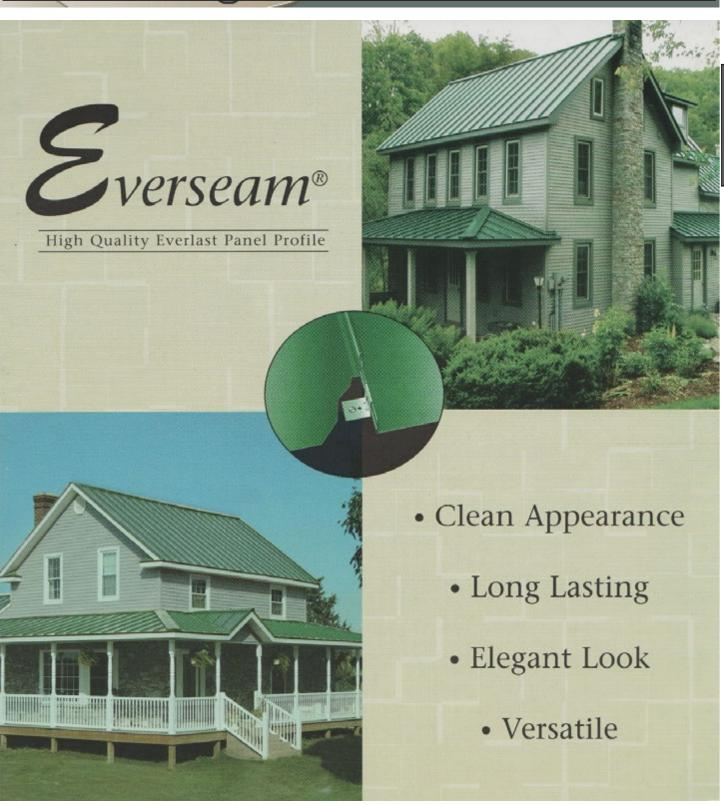
Panel Style

Black Red Wedgewood Blue Burgundy White Hunter Green Charcoal Midnight Blue Musket Brown Dark Green Almond Brown

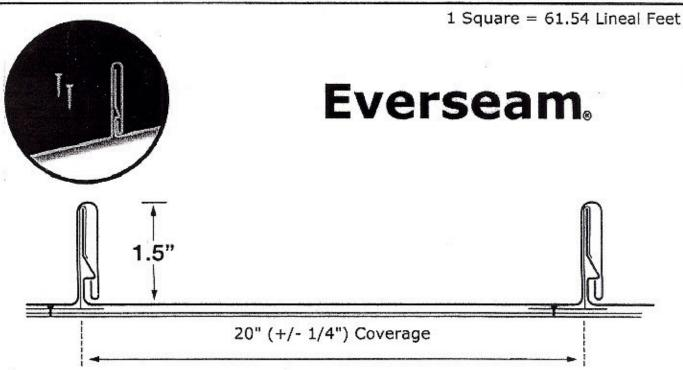
Ť	8 8		Height									
Width	Style	23"	27"	31"	35"	37"	39"	41"	43"	45"	47"	49"
6"	Louver	\$37.38	\$38.71	\$40.16	\$41.28	\$43.22	\$43.22	\$44.98	\$44.98	\$48.88	\$48.88	\$50.22
8"	Louver	\$37.38	\$38.71	\$40.16	\$41.28	\$43.22	\$43.22	\$44.98	\$44.98	\$48.88	\$48.88	\$50.22
10"	Cathedral	\$41.10	\$42.58	\$44.24	\$45.58	\$47.62	\$47.62	\$49.66	\$49.66	\$54.08	\$54.08	\$55.65
10"	Louver	\$37.38	\$38.71	\$40.16	\$41.28	\$43.22	\$43.22	\$44.98	\$44.98	\$48.88	\$48.88	\$50.22
10"	Panel	\$41.10	\$42.58	\$44.24	\$45.58	105	\$47.62	S 155 C	\$49.66	105	\$54.08	\$55.65
12"	Cathedral	\$41.10	\$42.58	\$44.24	\$45.58	\$47.62	\$47.62	\$49.66	\$49.66	\$54.08	\$54.08	\$55.65
12"	Louver	\$37.38	\$38.71	\$40.16	\$41.28	\$43.22	\$43.22	\$44.98	\$44.98	\$48.88	\$48.88	\$50.22
14"	Cathedral	\$35.87	\$37.35	\$38.98	\$40.31	\$42.40	\$42.40	\$44.41	\$44.41	\$48.86	\$48.86	\$50.41
14"	Louver	\$32.04	\$33.36	\$34.79	\$35.98	\$37.87	\$37.87	\$39.64	\$39.64	\$43.59	\$43.59	\$45.01
14"	Panel	\$35.87	\$37.35	\$38.98	\$40.31	770-0	\$42.40	\$44.41	\$44.41	77.02	\$48.86	\$50.41
18"	Cathedral	\$51.96	\$53.85	\$55.97	\$60.21	\$61.77	\$61.77	\$64.53	\$64.53	\$67.40	\$67.40	\$70.05
18"	Louver	\$46.38	\$48.27	\$50.34	\$54.59	\$56.53	\$56.53	\$57.71	\$59.30	\$61.02	\$62.15	\$64.13

1			Height									
Width	Style	51"	53"	55"	57"	59"	61"	63"	67"	71"	75"	81"
6"	Louver	\$50.79	\$52.86	\$53.86	\$55.95	\$56.36	\$56.92	\$59.80	\$63.18	\$66.06	\$69.97	\$72.27
8"	Louver	\$50.79	\$52.86	\$53.86	\$55.95	\$56.86	\$56.92	\$59.80	\$63.18	\$66.06	\$69.97	\$72.27
10"	Cathedral	\$56.21	\$58.58	\$59.73	\$62.02	\$63.04	\$64.79	\$66.37	\$70.11	\$73.40	\$77.84	\$80.26
10"	Louver	\$50.79	\$52.86	\$53.86	\$55.92	\$56.86	\$56.92	\$59.80	\$63.18	\$66.06	\$69.97	\$72.27
10"	Panel	\$56.21	\$58.58	\$59.73	\$62.02	\$63.04	\$64.79	\$66.37	\$70.11	\$73.40	\$77.84	\$80.26
12"	Cathedral	\$56.21	\$58.58	\$59.73	\$62.02	\$63.04	\$64.79	\$66.37	\$70.11	\$73.40	\$77.84	\$80.26
12"	Louver	\$50.79	\$52.86	\$53.86	\$55.95	\$56.86	\$56.92	\$59.80	\$63.18	\$66.06	\$69.97	\$72.27
14"	Cathedral	\$50.97	\$53.36	\$54.46	\$56.78	\$57.81	\$59.55	\$61.09	\$64.86	\$68.18	\$72.72	\$75.13
14"	Louver	\$45.55	\$47.61	\$48.61	\$50.75	\$52.45	\$53.74	\$54.51	\$56.27	\$60.86	\$64.87	\$67.10
14"	Panel	\$50.97	\$53.36	\$54.46	\$56.78	\$57.81	\$59.55	\$61.09	\$64.86	\$68.18	\$72.72	\$75.13
18"	Cathedral	\$70.05	\$74.58	\$74.58	\$78.99	\$80.28	\$83.30	\$84.53	\$89.49	\$93.71	\$99.48	\$100.80
18"	Louver	\$64.82	\$67.84	\$68.94	\$72.29	\$73.52	\$76.10	\$75.87	\$82.19	\$86.71	\$91.55	\$93.73









Optional minor ribs or striation are available upon request. See back page for profile cross sections.

Note: Oil canning is not a cause for rejection. Optional minor ribs or striations minimize oil canning.

Warranty	Weight Per LF	LF	Square
35 Years*	2.00#	\$4.32	\$268.00

Please refer to Everlast Roofing Inc.'s warranty details.

24 Ga. E-Seam 20" Painted Trinar

Acryzinc and Acrylume are registered trademarks of US Steel Corporation.

	24 Gauge	24 Gauge
Everlast Roofing, Inc.	23.875"	48"
Matte Black	a	Q
Forest Green	\mathbf{Z}	₫
Dark Gray	ৰ্থ	
Burgundy		
Gallery Blue	Q	a
Burnished Slate	€ €	₫
Colonial Red		a
Mansard Brown	\mathbf{Z}	
Acrylic Coated	\mathbf{a}	
Galvalume		

Test Method	Test Results with Trinar® Colors
Mandrel	No evidence of cracking, no loss of adhesion to the point of metal rupture.
Humidity	No blistering, cracking, peeling, loss of gloss or corrosion.
Film Hardness	Pencil Hardness is minimum.
Gloss	Gloss was found to be 30 or less on a 60 degree geometry.
Falling Sand	Total sand = 60 liters.
Adhesion	No coating was removed by scotch tape on the tested area.
Chemical Spot Test	No visible changes, color bleaching, color change or blistering.
Accelerated Weathering	No cracking, peeling, blistering, loss of adhesion of the protective coating, or corrosion of the base metal.

TRADEMARKS:

Trinar is a registered trademark of Akzo Nobel Coatings Inc.
Hylar is a registered trademark of Solvay Selexis, Inc.
Kynar 500 is a registered trademark of Atochem of North America, Inc.
Teflon is a registered trademark of DuPont.
Everseam is a registered trademark of Everlast Roofing, Inc.
Everloc is a registered trademark of Everlast Roofing, Inc.



Everlast II

The Next Generation of Metal Roofing



- Attractive Design
- Long Lasting
- Superior Strength



EVERLAST II METAL ROOFING


The symmetrical pattern of Everlast II[®] creates an attractive board and batten look which is a popular choice for a variety of building applications. The crisp, clean appearance along with the variety of color options available make it the perfect roofing and siding material for architectural, agricultural, industrial, commercial, and residential buildings. A full line of trims and accessories are available to complete your building project.

-Laps Better

Weathertight Sidelap - The panels which interlock to create the attractive look of the bell top also provide for the weathertight seal. They have a deep anti siphon groove which protects against leakage.

-Stronger Design & Heavier Steel

Superior Strength - Everlast II® is 38" wide and provides 36" of coverage. The major ribs are 9" apart and approximately 3/4" high with two minor ribs in between that are a full 3/16" high. A stiffener is added to all major ribs which along with the superior thickness of the steel makes this panel extremely strong. This not only adds considerable durability to your building but also prevents rippling during the construction process.



- -Insures better corrosion resistance.
- -Increases paint durability.
- -Increases paint adhesion.
- -Provides greater salt spray resistance.
- -Provides superior edge corrosion resistance.
- -Full Hard Steel is 95,000 minimum

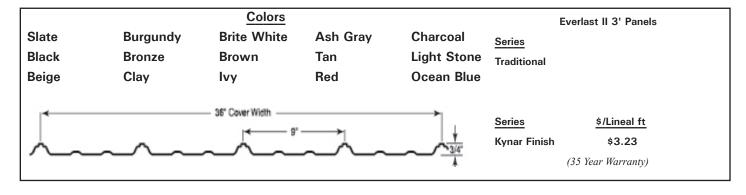
Everlast always manufactures its Everlast II® metal roofing and siding at high temperatures. This helps to prevent the microscopic cracking of the paint at the bends.


-Heat Forming™

Why Everlast Heat Forms? Cracks allow moisture, which is often contaminated by atmospheric pollutants, to penetrate the protective surface of the coating, and cause the substrate to rust or corrode.

-Harder Paints

Heat formed™ hard paints provide a durable and quality finish. Other manufacturers form hard paints at room temperature which causes the paint to microscopically crack. It is at these cracks that the metal breaks down and deteriorates.

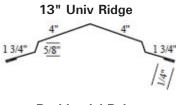




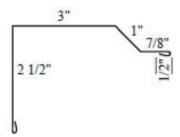




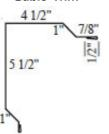
Everlast II Metal Roofing Accessories



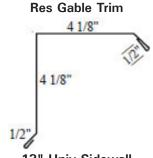
Residential Rake



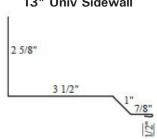
Gable Trim

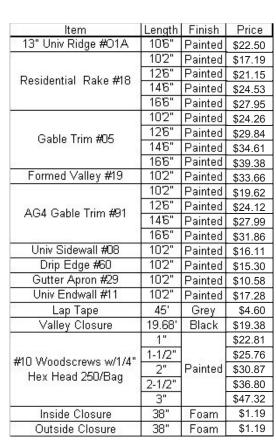


Formed Valley



13" Univ Sidewall





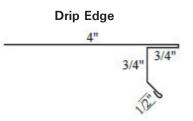
Outside Closure

Inside Closure

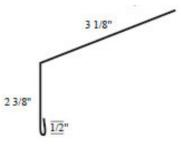


#10 Woodscrews Available in matching **Everlast II Metal Roofing** colors.

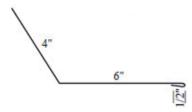
90- 100 Screws per sq.



Gutter Apron



Univ Endwall



Lap Tape



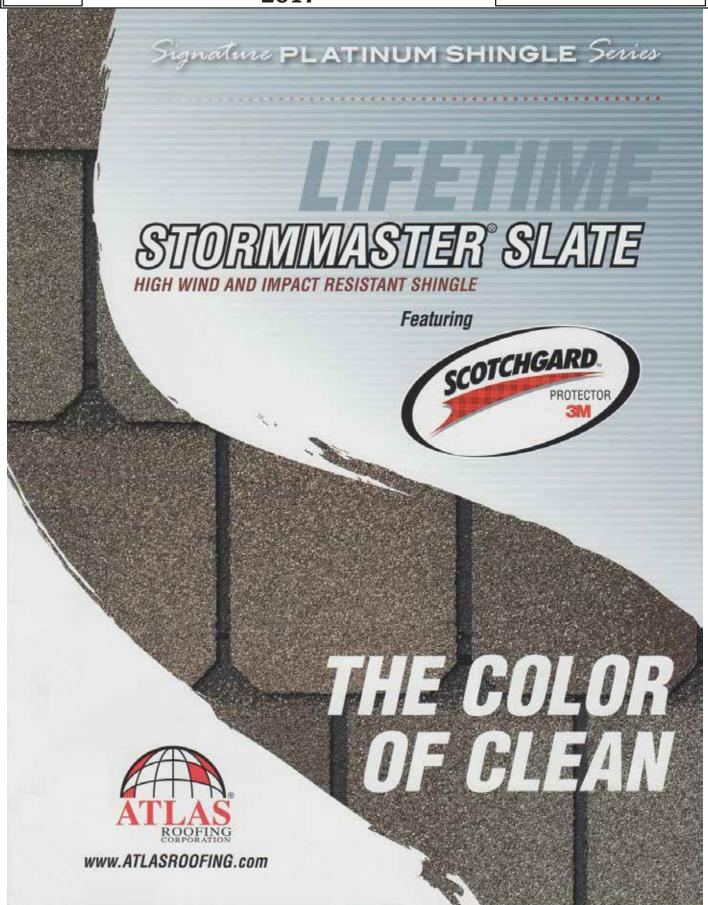
Valley Closure



Valley & Aetna Building Products 2017

Roofing

ROOFING



Valley & Aetna Building Products 2017



CLEAN IS BUILT INTO EVERY ROOF





Pinnacle HP shingles are manufactured using The Science of Algae Prevention the latest in algae-resistant technology, so you will never need to worry about streaking again-ever

Pinnacle HP shingles featuring Scotchgard™ Protector is the best assurance of built-in long-term algae and stain resistance. The


When black algae streaks take over, it not only looks terrible, it appeal and value of your home.




Look around at the roofs

Copper Stops Algae. Copper-fortified granules are uniformly third-party laboratory tests ensure optimal and consistent copper content, resulting in an algae resistant shingle qualified to earn the

SCOTCHGARD





ATLAS Pinnacle Shingles		\$89.95/sq.
ATLAS Stormmaster Shingles (Shake or Slate)		\$120.00/sq.
ATLAS Hip & Ridge	31 lf	\$56.25
ATLAS 10x Starter	78 If	\$34.47
ATLAS Summit 60 10 sq Synthetic Underlayment		\$76.75/roll
ATLAS Ice & Water	2 sq	\$48.00/roll

Valley & Aetna Building Products 2017

Roofing



Roofing Felt

• 15 lb. - 36" wide, 432 sq. ft. per roll

• 30 lb. - 36" wide, 216 sq. ft. per roll



15 lb. \$22.18 30 lb. \$22.18



Atlas Weathermaster 200 (Ice & Water)

Self adhering

• 65' roll (2 sq.)

Per Roll

\$48.00



Ridge Vent

• 20' Air Vent Roll Vent

• 50' Air Vent Roll Vent

• 25' Shark Vent w/ Filter

Per Roll
Cougar 20' \$

Cougar 20' \$29.19 Cougar 50' \$73.13 Shark 25' \$58.82



Vent Pipe Flashing (Boot)

• Aluminum w/ rubber gasket

• Sizes from 1-1/2" to 4"

Per Piece

1-1/2" - 3" \$6.91 2" only \$7.39

3" - 4" \$8.56



Cap Master

 Protects and waterproofs critical flash areas prone to leaking.

• Adapts to all roof pitches from 3-12 to 12-12

Per Piece

\$16.00





<u>Flashing</u>

- Step or roll available
- Copper or aluminum
- Step flashing 6" x 8"
- Rolls are 14" wide

Call for pricing



Drip Edge

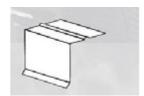
- F5-1/2 & F8 available
- White or brown
- 10' length

Per Piece

F5-1/2

\$5.19

F8 \$7.27



Rake Edge

- C3 & C4-1/2 available
- White or brown
- 10' length

Per Piece

C3

\$4.13

C4-1/2

\$5.18



Concrete & Crack
Sealer (CS-150)
\$3.52 per tube

Geocel Clear

\$7.79 per tube

• 10.2 oz. tubes

Karnak Wet/Dri Roof
Flashing Cement
\$3.15 per tube



Roofing 2017



Heritage 30 year Roofing In Stock: Weathered Wood, Old English Rustic Cedar, Virginia Slate, Rustic Black	
Hip & Ridge (33 ft)	\$51.00/bdl
10" Starter (102 LF)	\$35.00/bdl
Low Slope Self Adhesive Base Sheet (2 sq)	\$93.00/rl
Low Slope Self Adhesive Cap Sheet (1 sq)	\$89.00/rl
TW Metal and Tile Underlayment (2sq)	\$100.00/rl

Heritage Premium Roofing 50 yr: \$118.00/sq (Wood Shake) *Special Order Colors

*Statetone Grey	
Weathered Wood	*Rustic Slate
Olde English	*Rustic Evergreen
Rustic Cedar	*Rustic Redwood
Virginia Slate	*Autumn Brown
Rustic Black	*Aged Wood
*Natural Timber	*Oxford Grey
*Thunderstorm Grey	*Black Walnut

Valley & Aetna Building Products 2017

Gutters & Accessories





Leader Pipe

- 10' length
- .024 guage
- 2"x3" or 3"x4" available
- White or Brown

Elbow ('A' Style)

- 'A' style
- 2"x3" or 3"x4" available
- White or Brown

Elbow ('B' Style)

- 'B' style
- 2"x3" or 3"x4"
- White or Brown

Endcaps

- Rivet on style
- White or Brown
- Aluminum

Outlets

- Drop in or Rivet style
- 2"x3" or 3"x4" available
- Aluminum

Mitres

- Bay, Strip, or Box styles
- Inside or Outside
- White or Brown

Per Piece

2"x3" \$16.54 3"x4" \$19.85

Per Piece

2"x3" \$2.61 3"x4" \$4.37

Per Piece

2"x3" \$2.49 3"x4" \$4.16

Per Piece

Endcaps \$2.46

Per Piece

2"x3" \$1.73 3"x4" \$2.05

Per l	Piece
-------	-------

\$5.96 Bay Strip \$3.46 \$7.29 Box

Screw Hangers **Roof Hangers** 3" Leader Straps 4" Leader Straps

\$1.12 each \$5.28 each \$1.42 each \$1.52 each

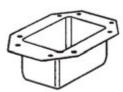
Downspout Cleats Gutter Seal Pop Rivets (100 per)

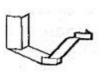
\$1.00 each \$11.50/tube \$4.75/bag

Other accessories available, call Valley & Aetna Building Products for details.













Painted Aluminium K-Style Gutter System

- Available lengths: 16', 21', 26', 32', 37', 40'
- Nominal .032" thick
- White or Brown

	Price Per Piece	
16'	\$42.	84
21'	\$56.	23
26'	\$69.	62
32'	\$85.	68
37'	\$99.	07
40'	\$107.	10

Half-Round Gutter



K-Style Gutter



Copper Gutter Systems and Accessories

IN STOCK

Call Valley & Aetna Building Products for prices.



Gutters & Accessories





Leaf Relief's patented design allows water to flow freely while debris is lifted away from gutters with a gentle breeze. Independent testing proves Leaf Relief is 100% effective against leaves, twigs, pine needles and small debris.

Leaf Relief handles up to 29.7 inches of rainfall per hour. That's almost 3 times the official world record (Kilauea, Hawaii at 12 inches per hour).

Leaf Relief is not only the most effective gutter protection system on the market, it is also the most invisible. Leaf Relief lays flat and fits snugly on top of your gutter.

Virtually Eliminates Maintenance Solid aluminum construction. No rusting. No distortion. No painting.

• Completely Weather & Pest Resistant Mounts securely and stays firmly in place to resist high winds, heavy amounts of snow and ice, ladder damage and pest invasion.

• Fits Standard Gutters

Available in 5" and 6" sizes to fit new and existing gutters.

• Simple Installation

Mounts directly to gutter. No lifting shingles... which may cause other repair headaches or void your roof warranty!

• Keeps Water Flowing

Patented Aluma-Perf technology keeps leaves, needles, seeds and twigs out... and off... with a gentle breeze.

5" New Const - 7' 6"	\$16.85/pc
5" Retrofit - 10'	\$24.26/pc
5" Retrofit Z - 10'	\$25.46/pc
Inside Corner	\$5.72
Outside Corner	\$5.51
Valley Water Diverter	\$2.84
#6 x 3/8" SS Screws (Retro)	\$6.25 per 100
#9 x 1-1/2" Hex Screw w/Gasket (NC)	\$16.33 per 100



page 41







Vintage Collection®

1 Dark Hickory 2 Cypress® 3 Mahogany



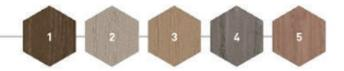
Arbor Collection®

- 1 Hazelwood[®] 2 Acacia[®] 3 Morado[®] 4 Silver Oak[®] 5 Mountain Redwood[®]
- 6 Brazilian Walnut



Harvest Collection®

1 Kona[®] 2 Slate Gray 3 Brownstone 4 Island Oak[™] 5 Autumn Chestnut[®]



DECK PRODUCTS	SQUARE SHOULDER LENGTHS		GROOVED LENGTHS		FASCIA 1/2"x11 3/4"		
All Porch Boards 1" x 5 1/2"	12′	16′	20′	12′	16′	20′	12′
HARVEST COLLECTION Kona	*	*	*				*
HARVEST COLLECTION Brownstone, Slate Gray	*	*	*	*	*	*	*
HARVEST COLLECTION Island Oak, Autumn Chestnut		*	*	*	*	*	*
ARBOR COLLECTION Silver Oak, Hazelwood, Acacia, Morado, Brazilian Walnut, Mountain Redwood		*	*	*	*	*	*
VINTAGE COLLECTION Dark Hickory, Cypress, Mahogany		*	*	*	*	*	*
				-	100000000000000000000000000000000000000		





















PORCH PRODUCTS		LENGTHS	
All Porch Boards 1" x 3 1/8" Brownstone Slate Gray Oyster Morado Silver Oak	10′	12'	16'

Rim Joist Covers		
Color	Size	
Brownstone	1/2"x11-3/4"x12'	
Slate Gray	1/2"x11-3/4"x12'	
Kona	1/2"x11-3/4"x12'	
Sedona	1/2"x11-3/4"x12'	
Tahoe	1/2"x11-3/4"x12'	
Acacia	1/2"x11-3/4"x12'	
Silver Oak	1/2"x11-3/4"x12'	
Morado	1/2"x11-3/4"x12'	
Redland Rose	1/2"x11-3/4"x12'	















Timbertech Terrain

SANDY BIRCH

STONE ASH

RUSTIC ELM



Terrain - Grooved Hollowback In Stock

Color <u>Size</u>

5/4x6x12' Rustic Elm

5/4x6x16'

5/4x6x20'

Stone Ash 5/4x6x12'

5/4x6x16'

5/4x6x20'

Sandy Birch 5/4x6x12'

5/4x6x16'

5/4x6x20'

Terrain - Square Edge Not Stocked

Square Edge & Grooved Available

Earthwood Evolutions - Hollow Back

Brown Oak & Silver Maple

Sandy Birch, Rustic Elm, Stone Ash

Earthwood Evolutions - Full Profile

Tropical Collection

Legacy Collection

Reliaboard

Radiance Rail Kit 6' White

Radiance Rail Kit 8' White

5x5x42" Post Sleeve White

5x5 Post Cap White

5x5 Post Skirt White









Fasteners for use with Azek Products



	<u>Item</u>	<u>Price</u>
The second secon	Camo Marksman Pro-X1 Tool 1-7/8 Trimhead Camo Screws 100 count = 25 sq. ft. 1-7/8 Trimhead Camo Screws 350 count = 100 sq. ft. 1-7/8 Trimhead Camo Screws 700 count = 200 sq. ft.	\$64.95 \$11.95 \$29.95 \$49.95







- Vinyl construction for long-lasting great looks and minimal upkeep
- Built to exceed tough building codes, 2.5 times the design loads applied to wood or metal
- Highly integrated, precision-engineered components for fast and secure installation
- Limited Lifetime Warranty



Colonial Rail

6'x36" White Classic Rail Section: KB0L6-36	\$89.89 ea.
8'x36" White Classic Rail Section: K0BL8-36	\$119.84 ea.
6'x36" White Classic Stair Section: KB0S6-36	\$97.11 ea.
6'x36" White Colonial Rail Section: KS0L6-36	\$116.85 ea.
8'x36" White Colonial Rail Section: KS0L8-36	\$155.79 ea.
6'x36" White Colonial Stair Section: KS0S6-36	\$126.24 ea.
5"x5"x108" Certainteed Colonial Porch Column White (Turned)	\$172.49 ea.
5"x5"x108" Certainteed Universal Porch Column White (Square)	\$172.49 ea.
4"x4"x108" Post Wrap White W/2 2pc Trims: P0W14R	\$52.91 ea.
6"x6"x108" Post Wrap White W/2 2pc Trims: P0W16R	\$74.31 ea.
4"x4" Square Style Post Cap White: P0C14	\$3.66 ea.
4"x4" New England Style Post Cap White: P0C24	\$9.24 ea.
4"x4"x45" Universal Post Sleeve White: P0U42	\$15.45 ea.
4"x4"x60" Universal Post Sleeve White: P0U60	\$22.08 ea.
4"x4" One Piece Post Trim White (Skirt): R0PTF2	\$4.52 ea.
Post Anchor Kit Aluminum with Concrete Hardware: KP0SP1C	\$28.36 ea.



AZEK Rail offers the beauty and feel of real wood coupled with the high durability and low maintenance you expect from AZEK.



An AZEK Rail kit contains everything needed to assemble a section of railing (top rail, bottom rail, balusters, etc.) and hardware to attach the railing sections to the posts. Rail kits

do not include posts, just the railing parts between the posts.



Flat Top - White

Railing Kits	
6' x 36" Rail Kit Used for level or stairs	\$174.51
6' x 42" Rail Kit Used for level or stairs	\$192.83
8' x 36" Rail Kit Used for level or stairs	\$230.88
8' x 42" Rail Kit Used for level or stairs	\$258.81
10' x 36" Rail Kit Used for level or stairs	\$361.33

Post Sleeves - 5" x 5"	
5-1/2" x 5-1/2" x 39" Post Sleeve	\$50.48
5-1/2" x 5-1/2" x 54" Post Sleeve	\$69.90

PVC Accessories	
5-1/2" x 5-1/2" PVC Pyramid Cap	\$32.36
5-1/2" x 5-1/2" PVC Island Cap	\$34.29
5-1/2" x 5-1/2" PVC Post Skirt 2 piece	\$19.45
Secure Post Mount	\$82.70

Custom Built Vinyl Railings

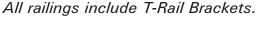
- The Santana 2"x 3-1/2" top and bottom rails, square pickets
- The Conrad I T-rail top, square bottom rail and square pickets
- The Conrad II T-rail top, square bottom rail, newel (turned) pickets

(Aluminum reinforcment rails featured on all styles)





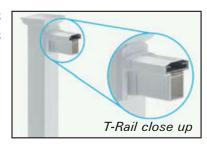




	36" H	leight	
	Santana	Conrad I	Conrad II
4' Section	\$102.84	\$102.84	\$129.84
6' Section	\$142.29	\$142.29	\$176.04
8' Section	\$187.25	\$187.25	\$214.25
	42" H	Height	
	Santana	Conrad I	Conrad II
4' Section	\$111.45	\$111.45	\$150.39
6' Section	\$153.34	\$153.34	\$211.77
8' Section	\$195.25	\$195.25	\$273.15



UltiMount for wood	\$60.08
UltiMount for concrete	\$60.08
T-Rail Bracket Set	\$10.46
T-Rail Bracket Set (stair)	\$13.16
Angle Wizard Stair Bracket	\$15.86



48" Post (4x4)	\$19.14
96" Post (4x4)	\$38.27
4" Post Skirt	\$5.33
4" Flat Post Cap	\$1.89
4" New England Post Cap	\$5.48

Tools





12" Combination Snip MC12A \$38.82



14" Combination Snip MC14A \$41.77



Pattern Snip M9 \$29.41



Aviation Snip Left M2001 \$25.81



Aviation Snip Right M2002 \$26.59



Aviation Snip Straight M2003 \$26.59



Siding Removal Tool SRT-2 \$4.75



Snap Lock Punch \$20.14 SL5



Horiz. Nailhole Punch NHP1 \$44.40



Trim Nail Punch \$21.00 TNP2R



6" Hand Seamer **S6** \$74.98



1/4" Hex Chuck Driver 6" MSHXL1/4 \$11.48



Downspout Crimper \$36.90



MINI-SIZE Trim Nail Punch \$12.83 TNP3S

E-Z CUTSWIVEL SAW ASSEMBLY





E-Z CLIT Servel Saw Assembly and wood base stopped unasservoled. (SAW NOT INCLUDED)

- Up to 60° Angles! Cuts up to Six Panels at One Time!
- Mount Any 7 1/4" Heavy Duty Saw!
- Conveniently Swings Away from Work Area When Not in Use!
- Sturdy Mounting Base Available! 3/4" AC Plywood...or Fabricate Your Own!

Manufactured by






Vinyl & Fiberglass Columns

HB&G available through special order.

Please call for current HB&G pricing.







2000 CONTRACTOR SERIES





OVERALL FEATURES

 Pinch fusion-welding construction creates a solid, one-piece unit with no excess variance for long-term durability



- Warm Edge glass spacer system reduces thermal transfer around the glass perimeter by using a unique U-shaped channel to separate glass panes and interrupt the natural flow of heat to cold; upgrade to Warm Edge+ for enhanced performance
- 3 High DP performance option, featuring reinforced sash on double hung and sliding windows, ensures security and peace of mind when the weather outside is threatening
- 4 Available with Low-E, HP or HPmaxglass package options (see page 6 for details)
- 5 All product styles can be configured to meet ENERGY STAR* requirements in all states
- 6 NFRC rated and certified
- 7 3 ¼" frame depth for traditional pocket window installation





- New Generation uiPVC vinyl never needs painting or caulking and resists conducting
- 10 Hidden SilLock design with a sloped sill eliminates the need for weep holes, forces water to drain to the exterior of the window and keeps your windows dry, providing







Sleek cam-action sash locks on double hung and sliding windows provide security and performance without compromising beauty



Replacement Windows



PRO SERIES REPLACEMENT




















OVERALL FEATURES

- 1 Glass systems with Warm Edge (standard) or Warm Edge+ (optional upgrade) spacer systems and HP or HP_{max}glass package options offer increased energy-efficiency
- Vinyl worlt conduct heat or cold, dramatically reducing frost and condensation
- Pinch fusion-welded sash and mainframes for high strength and high energy-efficiency







- windows are protected under the warranty for as long as you own your home
- 7 Sloped sill with unique SilLock design ensures natural water run-off









Warm Edge



PREMIUM SERIES REPLACEMENT





OVERALL FEATURES

- Pinch fusion-welding construction creates a solid, one-piece unit with no excess variance for long-term durability

- vinyl mainframe filled with patented R-Core" insulation (pre-expanded high-density solid polyurethane), the same type used in many refrigerator/freezer doors; for enhanced performance Premium Series Energy Package options feature the mainframe and sash filled
- 5 Interforce II⁻ reinforced meeting rails on double hung and sliding windows with Premium Series Energy Package options feature internal structural fiberglass extrusions for reinforcement along with an integral interlocking system, providing unsurpassed strength and durability without conduction
- 6 Glass systems with Warm Edge (standard) or Warm Edge+ (optional upgrade) spacer systems and HP or HPmaxglass package options offer increased energy-efficiency
- 7 New Generation uiPVC vinyl never needs painting or caulking and resists conducting













Fusion-welded



R-Core insulated frames and sash




fiberglass-reinforced sash meeting rails



Replacement Windows



Solaris Features & Benefits



- Optional foam filled frame and sashes will increase your energy savings.
- Our windows are environmentally friendly and lead free.

- Fusion Welded Frame and Sash: The utmost in strength and integrity.
- Extra Wide, Sturdy Integral Nailing Fin: Installation ease and inhibits water and air infiltration.
- Patented Integral J-Channel Design: Master frame, double walled J-Channel receptor provides clean look and saves time and materials.
- Optional Jamb Extension Products: Applied jamb extensions in 4-9/16" or 6-9/16" in clear or primed wood.
- Advanced Balance System Technology: Block and tackle, provides smooth operation of sash.
- . Trim Sightline: Allows maximum amount of light.
- Millwork-Look Exterior Frame Design: Gives a rich detail and style, providing a distinctive millwork-finished look.
- Recessed-in Tilt Latches: Color matched low profile latches for a neat appearance.
- Soft Curved Sash Design: Looks more like traditional wood window sash.
- Composite Cam Lock and Keeper: Cam action actually draws sashes closer together for positive lock.
- Full Length Extruded Lift Rail: Provides easy sash operation.
- Tilt In Sashes: Both sashes tilt in for easy cleaning.
- 3/4" PPG Intercept Insulated Glass System: Non-Conductive spacer provides barrier to heat transfer in insulating glass unit.
- Interlocking Meeting Rail: Provides additional security and has passed AAMA Forced Entry Resistance Test.
- Optional PPG Solarban-70 Low-E Glass: For maximum regional thermal efficiency.
- Heavy Duty Weatherstrip Design: With double mylar fins for resistance to air and water infiltration.
- 5 Degree Positive Sloped Sill: Provides water runoff, even in driving rain.
- Clear Advantage Sturdy Half Screen: Provides a much improved and unobstructed view.
- · Lifetime Limited Guarantee Warranty



Optional Colonial Casing Exterior shown with J-channel in use, shown left.

Optional 3-1/2" Flat Casing shown right.



Every Solaris Fully Welded Window is custom-sized to your specifications, designed and constructed to meet your needs with styles and options you choose. This assures you of a perfect fit without altering the architectural structure of your home. Quick and clean installation is performed by qualified professionals.



Eclipse Features & Benefits



- Fusion Welded Frame and Sash: Provides an impenetrable barrier to air and water penetration, the ultimate in strength and integrity.
- Deeply Pocketed Head: With weather stripping to resist air infiltration.
- Advanced Balance System Technology: Block and tackle, provides smooth operation of sash.
- Soft Curved Sash Design: Looks more like traditional wood window sash.
- Sash Limit/Vent Locks: Allow for ventilation with security; have passed AAMA Forced Entry Resistance Testing.
- Recessed-in Tilt Latches: Color matched low profile latches for a neat appearance.
- Composite Cam Lock and Keeper: Cam action actually draws sashes closer together for positive lock.
- Aluminum Reinforcement: Provides a solid anchor for locks and prvents warping.
- Dual Tilt In Sashes: Both sashes tilt in for easy cleaning.
- 3/4" PPG Intercept Insulated Glass System: Non-Conductive spacer provides barrier to heat transfer in insulating glass unit.
- Interlocking Meeting Rail: Provides additional security and has passed AAMA Forced Entry Resistance Test.
- Heavy Duty Weatherstrip Design: With double mylar fins for resistance to air and water infiltration.
- Optional PPG SolarBan-70 Low-E Glass: For maximum regional thermal efficiency.
- Sunshield 100% Vinyl: An advanced vinyl compound with a proven weather beating formula.
- Clear Advantage Sturdy Half Screen: Provides a much improved and unobstructed view.
- 5 Degree Positive Sloped Sill: Provides water runoff, even in driving rain.
- Fully Welded Double Wall Interior Dam Leg: With fin-seal weather stripping for improved strength and optimal air and water performance.
- Full Length Extruded Lift Rail: Provides easy sash operation.
- Lifetime Limited Warranty

Optional foam filled frame and sashes will increase your energy savings.

Our windows are environmentally friendly and lead free.


WINDOW

Valley & Aetna Building Products 2017

Replacement Windows



Orion Features & Benefits




- Optional triple pane glass and foam filled frame and sashes shown equals an R-S rating.
- Orion is available for New Construction applications

- Fusion Welded Frame and Sash: Provides an impenetrable barrier to air and water penetration, the ultimate in strength and integrity.
- Deeply Pocketed Head: With weather stripping to resist air infiltration.
- Heavy Walled Construction: 0.080" walls are a full 12% thicker than
 most other windows and provide a better thermal barrier.
- Optional Foam Insulation: In frame and sash to improve thermal performance.
- Sash Limit/Vent Locks: Allow for ventilation with security; have passed AAMA Forced Entry Resistance Testing.
- Soft Curved Sash Design: Looks more like traditional wood window sash.
- Full Length Extruded Lift Rail: Provides easy sash operation.
- Dual Tilt-in Sashes: Both sash tilt in for easy cleaning.
- Recessed-in Tilt Latches: Color matched low profile latches for a neat appearance.
- Innergy" Composite Reinforcement: For maximum strength and thermal efficiency.
- Super Spacer Warm Edge Technology: No-metal spacer provides barrier to heat transfer in insulating glass unit.
- 1" Insulating Glass System: Optional PPG Solarban-70 Low-E, for maximum regional thermal efficiency. Optional triple pane shown.
- Interlocking Meeting Rail: Integral Interlock provides additional security and has passed AAMA Forced Entry Resistance Test.
- Designer Composite Cam Lock and Keeper: Cam action actually draws sash closer together for positive lock.
- Three Layers of Weather Stripping: With double mylar fins for resistance to air and water infiltration.
- Flexible Bulb Seal: Provides a superior high performance weather seal like a refrigerator door.
- 5 Degree Positive Sloped Sill: Provides water runoff, even in driving rain.
- Fully Welded Double Wall Interior Dam Leg: With fin-seal weather stripping for improved strength and optimal air and water performance.
- Non-Corrosive Hardware: Years of trouble free performance, no matter what the environment.
- Advanced Balance System Technology: Block and tackle, provides smooth operation of sash.
- Sunshield 100% Vinyl: An advanced vinyl compound with a proven weather beating formula.
- DP-50 Rating: Engineered to perform in any weather.
- Lifetime Limited Guarantee Warranty



Aurora Features & Benefits



- Heavy Wall Multi-Chamber Vinyl Extrusions:
- Provide a better thermal barrier.
- Beautiful Contour Exterior Design: Gives your home an elegant and fresh new look and matches other Earthwise window profiles.
- Fusion Welded Frame and Sash: Provides an impenetrable barrier to air and water penetration, the ultimate in strength and integrity.
- Casement Will Open a Full 90": For maximum ventilation and easy cleaning from inside your home.
- Optional Egress Hinge: Will allow for smaller windows to meet egress requirements.
- Multi-Point Locking System and Heavy Duty Encore Hardware: For Easy, Weather-Tight Operation, and Dependable Security. Casement locks at multiple points.
- Narrow Profile Design for Maximum View: One of the narrowest profiles in the industry.
- Multiple Unit Design: Allows for Mulling and Stacking for Unique Aesthetics
- Optional PPG SolarBan-70 Low-E Glass: For maximum regional thermal efficiency.
- Corrosion Resistant Hardware: Assures years of trouble free performance.
- Sunshield 100% Vinyl: An advanced vinyl compound with a proven weather beating formula.
- Encore's Full-Flip Folding Handle Design: Recesses in the operator cover, giving windows a smooth, contempory look and eliminates interference with curtains and blinds.
- **Heavy Duty Triple Weatherstrip Design: For maximum resistance to** air and water infiltration.
- 3/4" PPG Intercept Insulated Glass System: Non-Conductive spacer provides barrier to heat transfer in insulating glass unit.
- Clear Advantage Sturdy Screen: Provides a much improved and unobstructed view and uses no pins or mechanical blades.
- Awning Windows: Can be used in many window combinations.
- Lifetime Limited Warranty
- Our windows are environmentally friendly and lead free.
- Optional foam filled frame and sashes will increase your energy savings.

landle shown folded in the operator cover.

Valley & Aetna Building Products 2017

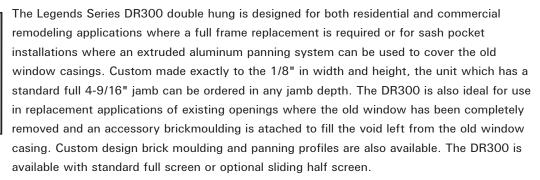
Replacement Windows



Standard Features

- 3/4" Insulating glass "Warm Edge" I.G. with Super Spacer and krypton gas
- Air infiltration rating of .05 cfm/fcp
- · Recessed sash release latches
- Block & Tackle balances
- Non-spread pivot for sure fit and tight weatherseal insulation
- Available in 4 basic colors: White, Beige, Earthtone & Bronze plus any custom color
- · Available in choice of wood interiors: Pine (std), Oak, Cherry, or Mahogany
- Series DR-300 available custom sized in 4-9/16" jamb for masonry or rough opening installation (with optional nailing fin)
- Now available White jambliner and tilt latches

Installed from the inside, the series DR200 comes completely assembled. The unit fits into the 3-1/4" sash pocket of the existing window frame so there is no mess involved with a complete window removal and original trim, paint or wallpaper are not disturbed. Custom made exactly to the 1/8" in both width and height, the DR200 is also available with an optional foam wrapped frame for an extra weather tight installation.



TrimLine casement windows were designed and engineered with the energy wise discriminating consumer in mind. TrimLine's high performance Comfort Plus Low E insulating glass with Warm Edge Super Spacer and Krypton/Argon gas is standard on all casement and awning windows. When combined with the superior insulating qualities of wood along with the tough maintenance-free durability of a clad exterior, TrimLine casement and awning windows truly offer you the best of both worlds.

- C3000/AW3000 3-1/4" replacement style jamb for sash pocket installation.
- C4000/AW4000 One piece 4-9/16" jamb for full tear-out remodleing projects or with snap-in nailing flange for new construction.



DR200

Bay & bow windows also available. Call for details.

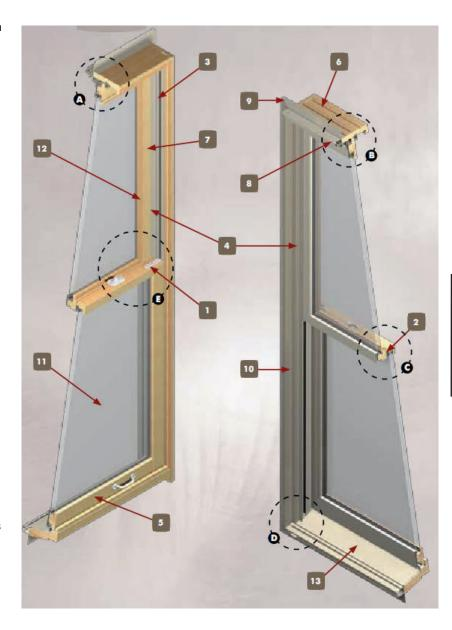


C3000



Mira Premium Series

- Tilt-in sash design for easy cleaning from the safety of inside your home.
- Sash interlock provides superior structural performance.
- Stepped jambliner design for superior structural performance while maximizing available daylight opening.
- Three-piece jambliner allows for different interior and exterior jambliner colors.
- 6/4 sash construction for historically accurate wood window look.
- 4-9/16" jambs made of clear wood eliminate extensive drywall work.
- Sash and interior made with select clear wood; ready for paint or stain to match any interior décor (also available in prefinished white).
- Integral face groove allows for easy mulling and exterior accessory application.
- Pre-punched nailing fin with corner gasket for simple installation.
- AAMA 2604 paint finish provides superior resistance to chalking and fading.
- Energy efficient Warm Edge Insulating Glass with Argon gas fill reduces energy costs while reducing fabric fading.
- Vacuum treated, solid wood components resist damage from water, insects and fungus.
- Durable .050 Extruded Aluminum Cladding on all exterior surfaces resists dings and dents while providing structural integrity.



Skylights





VELUX introduces "The No Leak Skylight"

higher visible light transmittance, and improved solar heat gain performance – pre-finished frames and sashes to eliminate the need for secondary high-cost trips by a painter – pre-mounted brackets for quick installation of sunscreen blinds – lower roof profile with an updated curved architectural design – and a neutral gray color, preferred by consumers and builders, to blend with most roof materials and colors. The redesigned deck mounted product family now carries the new 10-year installation warranty plus 20 years on glass, 10 years on skylights, and five years on blinds and controls.



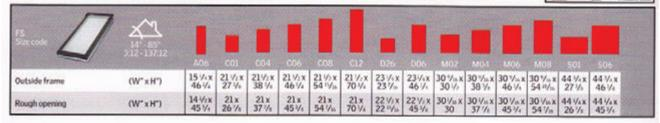
page 61

Fixed deck-mounted No Leak Skylight - FS

- · Pre-finished white interior wood frame
- · Aluminum or copper exterior finish
- · Factory installed blinds available
- · The No Leak Skylight carries the 10-year installation warranty



Sample ordering code: without blinds FS - A06 - 2004



FS skylight pricing

Clean, Quiet & Safe glass (For out-of-reach applications)

Clean



Features Neat* glass coating to keep your skylight cleaner longer, leaving skylights virtually spotless

Quiet



Reduce unwanted outside noise by up to 25% compared to a standard double pane glass, and up to 50% compared to a plastic skylight

Safe



VELUX recommends and building codes require laminated glass for out-ofreach applications

Glass type	Factory installed blinds available	Product code	A06	C01	C04	C06	C08	C12	D26	D06	M02	M04	M06	M08	501	506	Delivery
Laminated LowE3	Yes	2004	264	234	269	299	323	414	253	307	292	316	358	391	362	456	S
Laminated (Copper exterior finish)	No	2104	432	380	444	497	541	704	Call	Call	474	518	593	652	582	751	D
Impact	"T" Only	2006	476	409	444	474	498	17.	415T	469T	498	522	564	597	600	694	N.
Snowload	No	2010	451	388	423	453	477	Call	Call	Call	473	497	539	572	569	663	A
Stain grade wood interior (Laminated LowE3)	No	0004	Call	Call	292T	324T	Call	Call	Call	Call	Call	Call	388T	424T	Call	494T	N

For in-reach applications

Glass type	Factory settalled fillind available	Product code		C01			C08	C12									
Tempered LowE3	Yes	2005	211	183	218	248	272	363	200	254	228	252	294	327	274	368	S

Flashing systems

VELUX flashing required for No Leak Warranty

14°-85°	EDL 0100B	86	92	92	92	116	116	97	97	100	100	100	100	110	110	s
	EDL 0100B			-			TO SE			_						
		182	194	194	194	245	245	205	205	227	227	227	227	243	243	D
14°-85°	EDW 0000A		158	164	173	193	193	196	196	178	179	186	189	202	214	8
14°-85°	EDM 0000B	260	228	262	291	311	351	247	306	279	299	317	316	314	333	S
		14"-85" EDM 0000B	14°-85° EDM 0000B 260	14°-85° EDM 0000B 260 228	14°-85° EDM 0000B 260 228 262	14*-85° EDM 0000B 260 228 262 291	14*-85° EDM 0000B 260 228 262 291 311	14°-85° EDM 0000B 260 228 262 291 311 351	14*-85° EDM 0000B 260 228 262 291 311 351 247	14*-85° EDM 0000B 260 228 262 291 311 351 247 306	14*-85° EDM 0000B 260 228 262 291 311 351 247 306 279	14*-85° EDM 0000B 260 228 262 291 311 351 247 306 279 299	14*-85° EDM 0000B 260 228 262 291 311 351 247 306 279 299 317	14*-85° EDM 0000B 260 228 262 291 311 351 247 306 279 299 317 316	14*-85° EDM 0000B 260 228 262 291 311 351 247 306 279 299 317 316 314	14*-85° EDM 0000B 260 228 262 291 311 351 247 306 279 299 317 316 314 333

KYLIGHTS

Valley & Aetna Building Products 2017

Skylights

"Fresh Air" deck-mounted No Leak Skylight - VS

- · Package includes operator hook and insect screen
- · Out-of-reach rod and in-reach crank handle are sold separately (seee page 30)
- Pre-finished white interior wood frame
- Aluminum or copper exterior finish
- Factory installed blinds available
- The No Leak Skylight carries the 10-year installation warranty




Sample ordering code: without blinds

VS - CO1 - 2004

N

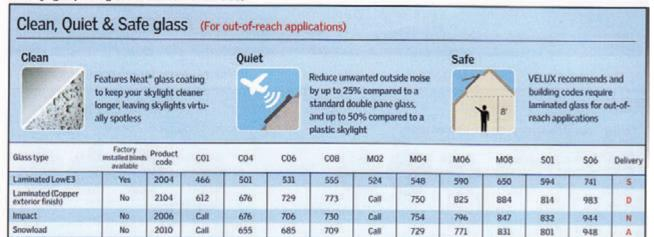
779T



VS skylight pricing (Insect screen included)

0004

Call



For in-reach applications

Stain grade wood interior (Laminated LowE3)

Tempered LowE3	Yes	2005	415	450	480	504	460	484	526	587	506	652	S
	Factory installed bland available												

Call

Call

Call

620T

680T

Call

Flashing systems

VELUX flashing required for No Leak Warranty

	Roof pitch	Product code	COL	004		008	MO2	MOS	M06	MO8	SOL	S06	Delivery
Asphalt shingles, wood shakes or slate (up to 1/2" maximum thickness)	14°-85°	EDL 0000B	92	92	92	116	100	100	100	100	110	110	s
Asphalt shingles, wood shakes or slate top to 1/2" maximum thickness for copper cladding only	14"- 85"	EDL 0100B	194	194	194	245	227	227	227	227	243	243	D
Tifle (over 3/4 inch thickness)	14"-85"	EDW 0000A	158	164	173	193	178	179	186	189	202	214	S
Metal	14°-85°	EDM 0000B	228	262	291	311	279	299	317	316	314	333	5
45 45	Asphalt shingles, wood shakes or slate (up to 1/2" maximum traciness) Asphalt shingles, wood shakes or slate (up to 1/2" maximum thickness) for copper cladding only Title (over 3/4 inch thickness)	Asphalt shingles, wood shakes or slate up to 1/2" maximum thickness) Asphalt shingles, wood shakes or slate up to 1/2" maximum thickness) 14°-85° 14°-85° Title (over3/4 inch thickness) 14°-85°	Asphalt shingles, wood shakes or slate (up to 1/2" maximum thickness) Asphalt shingles, wood shakes or slate (up to 1/2" maximum thickness) 14"-85" EDL 0100B Title (over 3/4 inch thickness) 14"-85" EDW 0000A	Asphalt shingles, wood shakes or slate (up to 1/2" maximum (hickness) 14°-85° EDL 0000B 92 Asphalt shingles, wood shakes or slate (up to 1/2" maximum thickness) 14°-85° EDL 0100B 194 for copper cladding only 14°-85° EDW 0000A 158	Asphalt shingles, wood shakes or slate (up to 1/2" maximum (Mickineso) 14°-85° EDL 0000B 92 92	Asphalt shingles, wood shakes or slate (up to 1/2" maximum thickness) 14°-85° EDL 0000B 92 92 92	Asphalit shingles, wood shakes or slate (up to 1/2" maximum thickness) 14°-85° EDL 0000B 92 92 92 116	Asphalt shingles, wood shakes or slate (up to 1/2" maximum thickness)	Asphalt shingles, wood shakes or slate (up to 1/2" maximum thickness) 14°-85° EDL 0000B 92 92 92 116 100 100 Asphalt shingles, wood shakes or slate (up to 1/2" maximum thickness) 14°-85° EDL 0100B 194 194 194 245 227 227 Title (tower 3/4 inch thickness) 14"-85° EDW 0000A 158 164 173 193 178 179	Asphalt shingles, wood shakes or slate (up to 1/2" maximum thickness) 14°-85° EDL 0000B 92 92 92 116 100 100 100 Asphalt shingles, wood shakes or slate (up to 1/2" maximum thickness) 14°-85° EDL 0100B 194 194 194 245 227 227 10° copper cladding only 14°-85° EDW 0000A 158 164 173 193 178 179 186	Asphalt shingles, wood shakes or 14°-85° EDL 0000B 92 92 92 116 100 100 100 100 Asphalt shingles, wood shakes or slate top to 1/2° maximum thickness) 14°-85° EDL 0100B 194 194 194 245 227 227 227 116 100 100 100 100 100 100 100 100 100	Asphalt shingles, wood shakes or slate (up to 1/2" maximum (Mickiness)	Asphalt shingles, wood shakes or slate (up to 1/2" maximum thickness) 14°-85° EDL 00008 92 92 92 116 100 100 100 100 110 110 Asphalt shingles, wood shakes or slate (up to 1/2" maximum thickness) 14°-85° EDL 01008 194 194 194 245 227 227 227 227 227 243 243 for copper cladding only Title (tower 3/4 inch thickness) 14°-85° EDW 0000A 158 164 173 193 178 179 186 189 202 214

Lumber

Valley & Aetna Building Products 2017

page 63

Lumber



Plywood

- 4'x 8'
- 15/32 Fir 4 ply plywood

Call for pricing.



Pine Boards

- 1'x 6" Pine #2
- Random lengths

Call for pricing.



2x4's and 2x6's

- 2"x 4"x 8' Dougfir
- 2"x 6"x 8' Dougfir

Call for pricing.



Molding

• 10' lengths

\$8.50 per bundle



Furring Strips

• 1'x 3"x 10'

\$0.23 Lineal foot

Valley & Aetna Building Products 2017

Doors and Hardware

durability and performance.

Masonite offers

and performance.

more door OPTIONS with more door VALUE

		FIBERGLASS	SECTION OF PRINCIPAL SECTION O
		BARRINGTON"	
	TRADITIONAL	SIERRA® & FLAGSTAFF®	CRAFTSMAN
Rating	* * * * Exceptional	* * * * Exceptional	* * * * Exceptional
Door & Glass Panel Options	Custom door panel with glass designs	Custom door panel with complementing sidelite glass designs	Custom door panel with glass designs
Woodgrain Texture	Traditional oak & mahogany with variable-depth woodgrain	Traditional & ribbon-striped mahagany with variable-depth woodgrain	Riff-cut oak & traditional mahagar with variable-depth woodgrain
Door Core	Polyurethane	Polyurethane	Polyurethane
ENERGY STAR®	,	,	/
Finish Options	Stain or Paint	AvantGuard® Prefinished, Stain or Paint	Stain or Paint
Warranty	Limited Lifetime Warranty ^a	Limited Lifetime Warranty ¹ 5 Year for AvantGuard® Finish ¹	Limited Lifetime Warranty ¹
We bring you more styles, designs, textures and sizes to choose from for your home. Homeowners, remodelers, architects and builders rely on Masonite for superior craftsmanship, durability and value in both fiberglass and steel doors. Choose from our extensive line of entry doors to make all your entrances grand.	Traditional Rich, classic elife	Flagstaff [®] Sierra [®]	Craffsman chia
*A critical component	line offers superior woodgrain authenticity with	Southwest and country inspired designs in our superior woodgrain motif	Crafted in Mission style with your choice of our superior woodgrain texture
of an ENERGY STAR qualified entryway.	excellent durability	engineered for excellent	engineered for excellent

durability and performance.

qualified entryway.

*Belleville Mahogany has premium hardwood stiles.

†All warranties are limited.

page 65

Masonite. The Beautiful Door.

www.clearymillwork.com



Get more technical info at www.masonite.com

ENGINEERED TO LAST A LIFETIME

FIBERGLA:	SS	
BELLEVI	LLE°	STEEL
TEXTURED	SMOOTH	MASONITE HD
* * * Excellent	★ ★ Best	★ ★ Good
Over 100 customizable doo	or and glass designs	Over 100 customizable door and glass designs
Traditional oak, fir & ribbon-striped nahogany with variable-depth woodgrain	Smooth	Smooth
Polyuretha	ine	Polyurethane
,		,
AvantGuard® Prefinished, Stain or Paint•	AvantGuard® Prefinished, Paint	Paint
Limited Lifetime V 5 Year for AvantGu	Warranty ¹ ard [®] Finish ¹	Limited 5-15 Year Warranty ¹



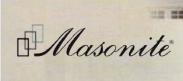
Mix and match highperforming natural woodgrain textured or smooth door designs with your choice of decorative glass.



High-definition panel profile offers the security of steel for years of performance.

Doors and

Hardware







choose your material



Species BMT Believille® Mahagany Textured BFT Believille® Fir Textured BLS Believille® Smooth MHD Masonite® HD Steel



FIBERGLASS

- proprietary, high-performance fiberglass doors are specially engineered to provide maximum protection and durability
- looks like real wood & insulates 5X better*
- available in mahogany, oak and fir woodgrain textures or a smooth finish
- smooth can be painted and textured best stained
- ideal for coastal applications
- will not dent or rust, plus resists splitting, cracking and warping

Engineered to Last a Lifetime

- square-edge, engineered stiles provide excellent dimensional stability for harsh weather climates
- reinforced lock block provides strength and security for door hardware
- high-quality composite wood bottom rails are rot and corrosion resistant
- backed by a Limited Lifetime Warranty



Masonite.The Beautiful Door



STEEL

- durable, secure and long lasting
- resists rotting, splitting and cracking

High-Performance Steel

- insulates better than wood*
- smooth finish
- easy to paint



www.clearymillwork.com

*Based on insulating characteristics of polyurethane foam core compared to wood.





choose your

You may want to match your hinge finish to other hardware hinges in your home, the caming color in your decorative glass, or to your handle set (or better yet, to all of these). We make it easy with 6 different hinge finishes to choose from.



Polished

Brass'



Antique

Brass



Dull Chrome*







Stainless Steel

Satin Nickel

Oil Rubbed Bronze'

*Ball bearing standard on fiberglass doors.

choose your exterior trim



Brickmould (standard)

Ready-to-Stain

Brickmould

PVC Brickmould with J-Channel

PVC Flat

PVC Flat with J-Channel

choose your finishing option

Good: DIY FINISHING

SMOOTH FIBERGLASS AND HD STEEL

Factory primed surface can be finished with oil-based or acrylic paint.

TEXTURED FIBERGLASS:

The fiberglass staining kit from Masonite comes with everything you need to achieve a quality stained finish. See page 129



Best: FACTORY PREFINISHED

Let us save a step for you! Our Fortress Coating Systems™ prefinished doors offer a superior finish over site finished doors and come with a 2 year warranty.

Available in 24 standard paint and stain colors, and an unlimited array of special order colors.

See details on pages 134-135



Valley & Aetna Building Products 2017

Doors and Hardware

Masonite*
Interior Doors at a Glance

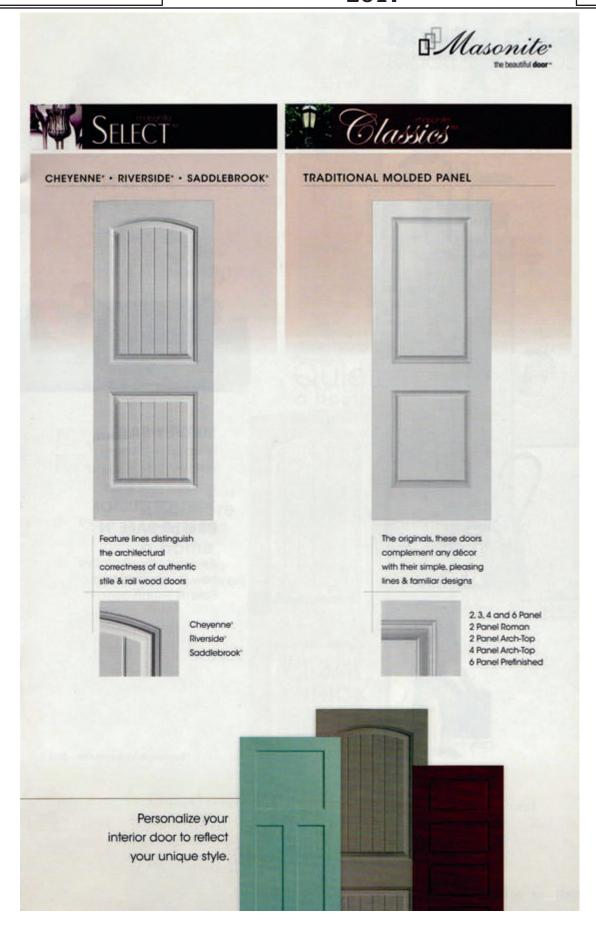




Doors and Hardware

Valley & Aetna Building Products 2017


page 69



Valley & Aetna Building Products 2017

Doors and Hardware

THERMA TRU®



The Beauty of Choice

The architectural beauty of a Therma-Tru door is easy to see. With the look of real wood, rich panel details and intricate, handcrafted decorative glass designs, there are thousands of possibilities to suit the style of a home and express a homeowner's personal style.



Door System Components

Have confidence in a door system made with genuine Therma-Tru components to meet the needs of many applications. More on pages 6–7.



Door Selections

Find choices in design, texture and material with many configurations available to find the ideal door system. More on pages 8–15.



Decorative & Specialty Glass

Complement any Therma-Tru door with a variety of glass shapes and designs. More on pages 16–19.



Finish Options

Complete the desired look with stain or paint, including the Same-Day. Stain kit available in seven popular finish colors. More on pages 264–265.

JELD WEN.



JELD-WEN Exterior Doors | Fiberglass | Steel

Whatever you need your front door to be, JELD-WEN can fulfill your requirements. We make the greatest range of reliable exterior doors to suit a variety of architectural styles, climates and budgets. JELD-WEN Fiberglass exterior doors are a low-maintenance choice with beautiful details and designs to increase curb appeal. JELD-WEN Steel doors offer strength and style for a great value. They all are designed to meet ENERGY STAR® requirements*; and are reliable and worry-free.

Valley & Aetna Building Products 2017




Schlage F series Handlesets, Knobs, and Levers offer suppier value with Schlage's unique styling and mechanical integrity.

- Handlesets are 100% forged brass construction
- Handlesets and Deadbolts available for doors up to 2-1/2" thick
- Passage, pravacy and keypad entry levers are field reversable
 - F Series interiors are compatible with FA Series handlesets

Finishes

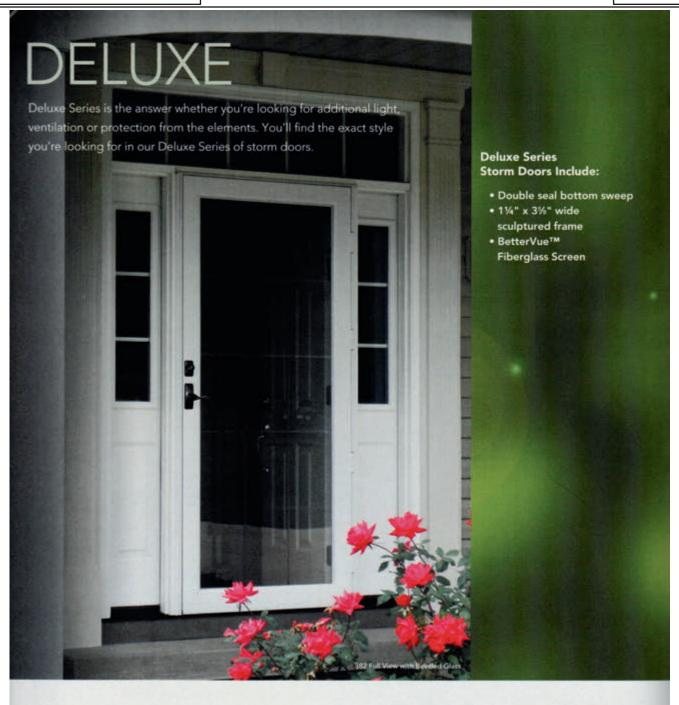
- Bright Brass Lifetime or 10 Year Finish
 - Antique Brass 10 Year Finish
 - Satin Nickel Lifetime Finish
 - Aged Bronze Lifetime Finish



Storm Doors

Valley & Aetna Building Products 2017

page 73



Standard Hardware & Accessories



Storm Doors



Deluxe Styles



#385 Full View Double Prairie with Beveled Includes screen*



Beveled Glass Includes screen*



#397 Full View Includes screen*



#391 Full View Divided Lite includes top screen



#396-V One-Lite with fixed #396 One-Lite .023 gauge stainless steel Includes screen* screen ventilated bottom & removable sash Includes top screen*





#399 Self-Storing Includes full screen*



#398 HI-Lite



#389 Self-Storing Includes full screen*



#392 Provincial Includes full screen*



#394 Provincial



#393 Crossbuck Self-Storing Includes full screen*



#395 Crossbuck Includes screen



#379 Self-Storing Includes full screen*



#374 Flush Half-Lite includes screen



(Inspirations art glass is available in all color palettes shown on pg. 47)



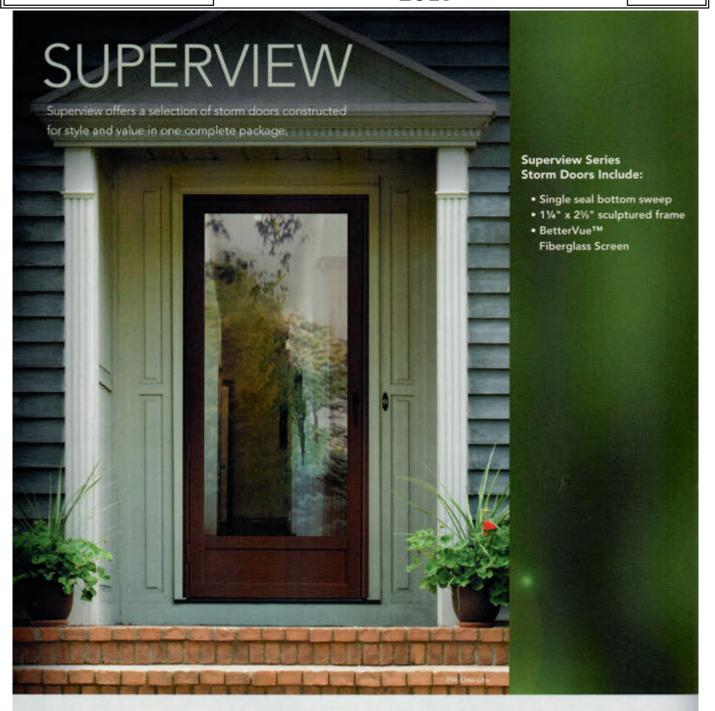
397-VIN Vintage (Timberland)

* Full and One-Lite screens have horizontal stabilizer bar.


Storm Doors

Valley & Aetna Building Products 2017

page 75



Standard Hardware & Accessories



Valley & Aetna Building Products 2017

Storm Doors



Superview Styles



#897 Full View Includes screen*



#896 One-Lite Includes screen*



#898 Hi-Lite Includes top screen



#899 Self-Storing Includes bottom screen



#895 Crossbuck Includes screen

Superview storm doors are available in the following colors only:



To select paint color, refer to our color selector for accurate color representation



East Granby

54 Bradley Park Rd East Granby, CT 1-877-546-1234 1-860-653-0010 1-860-653-1510(fax)

East Hartford

225 Prospect St East Hartford, CT 1-860-528-9552 1-860-289-2295 (fax)

ValleyandAetna.com

Mailing Address P.O. Box 59 Granby, CT. 06035